



BUY RIGHT SIT TIGHT

Motilal Oswal Ethical Strategy

## **About Ethical Investing**





### **Investment Guidelines**



#### **Why Ethical**

- Risk sharing principle protects parties and in turn society, from questionable social and financial practices
- Overall debt ratio is capped and interest bearing transactions are limited under the guidelines



#### **ESG Investing Parallels**

- Strategy draws multiple parallels with ESG Investing due to its foundation of promoting social responsibility by promoting stewardship, social responsibility, and value creation
- Additional layer of balance sheet screening and low leverage



#### For Investors

- Strategy well positioned to cater to community investment guidelines e.g.: Muslims & Jains
- Segments which have a negative societal opinion are naturally avoided (tobacco, alcohol, pork, gambling, inappropriate media etc.)
- Socially responsible and governance conscious investors as part of ESG Investing

The above Table is used for illustration purpose only and should not used for development or implementation of an investment strategy



## Investments Under Ethical Strategy

Investible equity universe

Companies involved in activities which are not considered ethical to community investors are filtered out

Post sector screen, companies are checked for compliance to financial ratios



The above is used for illustration purpose only and should not used for development or implementation of an investment strategy





## Equity Investments under Ethical Strategy Guidelines – Sector Screens

- Ethical Strategy guidelines allow investments under Equity as an asset class
- However, some business activities are not permissible under Ethical Strategy guidelines for equity investments
- These industries are not considered ethical and would not be appropriate investments for observant community investors
- Latest financial statements are reviewed for any activities which aren't permissible under these guidelines



The above is used for illustration purpose only and should not used for development or implementation of an investment strategy



## Equity Investments under Ethical Strategy Guidelines – Accounting Screens

Financial Parameter Screening

$$\frac{Total\ Debt}{Total\ Assets} \le 25\%$$

$$\frac{Total\ Interest\ Income}{Total\ Assets} \le 3\%$$

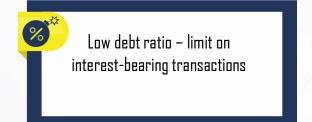
$$\frac{Total\ Interest\ Income}{Total\ Assets} \leq 3\% \quad \frac{Receivables\ and\ Cash\ Balances}{Total\ Assets} \leq 90\%$$

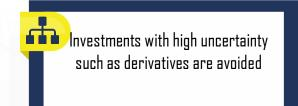
This would mean ethically compliant business  $\delta$  industry screening combined with financial screening shall be applied

TAQWAA ADVISORY AND SHARIAH INVESTMENT SOLUTIONS (TASIS) is the Shariah Advisory Partners of the National Stock Exchange (NSE) for its Shariah Indices TASIS has issued a Compliance Certificate to Motilal Oswal Ethical Strategy for community investors

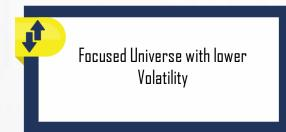


## Ethical Strategy Investing – An Opportunity







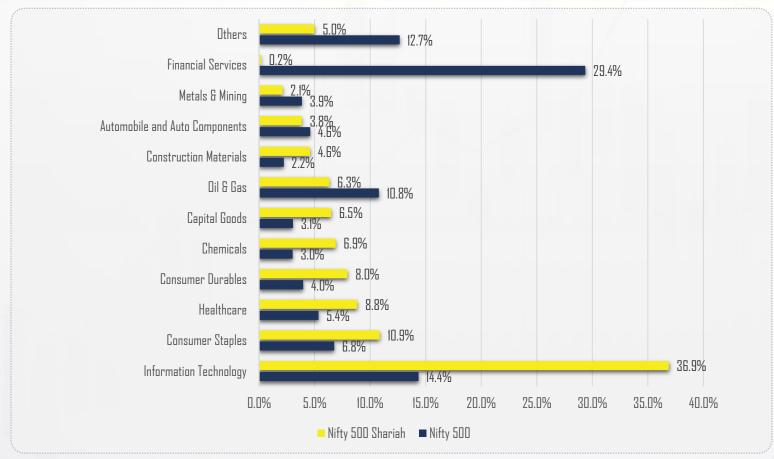




The above Table is used for illustration purpose only and should not used for development or implementation of an investment strategy



## Differentiated Investment Universe - Nifty Shariah 500 v/s Nifty 500



- Nifty Shariah 500 has major allocation in Information Technology and Consumer Goods as compared to Financials for Nifty 500
- The Nifty Shariah Index comprises of about 214 stocks out of Nifty 500 Index Stocks.

Source: MOAMC internal analysis, Nifty Indices

The above Table is used for illustration purpose only and should not used for development or implementation of an investment strategy



## Ethics Pays - Competent Returns for Every Investor





## Globally a Big Segment MSCI Shariah Index Alpha over MSCI Index

		MSCI Shariah Ir	dex Alpha over MSCI Indice	es es			
MSCI Index	MTD	3 MTD	YTD	1 Y	3 Y	5 Y	10 Y
WORLD	1.4%	4.6%	6.2%	6.3%	-0.6%	-1.4%	-1.9%
WORLD ex USA	1.0%	2.6%	4.4%	6.7%	2.9%	2.3%	0.6%
EUROPE	1.1%	1.8%	3.5%	6.8%	2.8%	2.8%	0.8%
EU	0.7%	0.5%	0.7%	3.3%	2.8%	2.6%	0.6%
EM EASTERN EUROPE ex RUSSIA	-0.9%	8.5%	17.8%	7.3%	7.6%	3.2%	0.9%
BRIC	-0.9%	-0.2%	-1.4%	7.4%	1.4%	1.4%	-1.4%
EM (EMERGING MARKETS)	-0.1%	-0.4%	0.4%	5.7%	4.3%	2.4%	-0.2%
EM ASIA	0.9%	1.2%	2.0%	8.4%	4.7%	2.5%	0.8%
AZU	1.5%	6.0%	7.1%	8.1%	-1.6%	-2.9%	-3.1%
UNITED KINGDOM	4.5%	5.8%	14.3%	12.4%	-0.5%	2.6%	0.4%
JAPAN	2.1%	0.4%	-2.3%	-2.0%	1.1%	0.2%	0.5%
HONG KONG	1.7%	5.5%	5.7%	10.2%	-5.2%	-2.1%	-2.7%
AUSTRALIA	1.3%	-0.3%	6.6%	0.5%	0.6%	3.1%	0.0%
FRANCE	2.5%	4.4%	3.4%	9.0%	4.0%	1.9%	-0.6%
ITALY	3.4%	-0.7%	7.9%	10.8%	-2.0%	-0.2%	-4.5%
SPAIN	2.8%	10.7%	18.6%	9.7%	4.5%	3.6%	6.0%
INDIA	0.7%	4.7%	4.2%	-0.4%	2.6%	0.8%	1.3%
CHINA	0.1%	1.5%	7.6%	14.0%	0.4%	0.9%	-2.0%
BRAZIL	1.6%	1.3%	5.2%	-8.3%	14.7%	8.8%	-0.3%
MEXICO	-0.2%	-3.7%	9.9%	16.1%	5.3%	4.5%	0.3%

Source: MSCI. Returns of MSCI USD Price Standard Indices as on 31st May 2022. Past performance may or may not be sustained in future

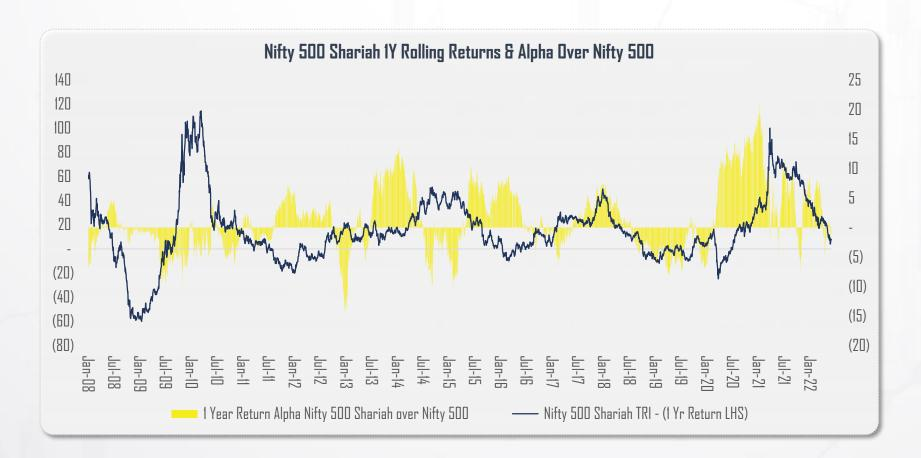






### NSE 500 Shariah & NSE 500

#### Competent Performer despite restricted investment universe



#### 1Y Rolling Comparison

- Average Outperformance : 1.25%
- MedianOutperformance :0.30%
- % TimesOutperformed : 53%

Source: ICRA Explorer. Past performance may or may not be sustained in future Data as of 31-May-2022



### NSE 500 Shariah & NSE 500

Competent Performer despite restricted investment universe

Period	Nifty 5	OO TRI	Nifty 500 Shariah TRI		
	Returns	Value of Rs 1 Lakh	Returns	Value of Rs 1 Lakh	
1 Year	10.20	1,10,205	4.74	1,04.748	
3 Years	18.83	1,67,790	23.96	1,90,478	
5 Years	13.03	1,84,502	13.61	1,89,324	
7 Years	14.56	2,58,934	15.75	2,78,416	
10 Years	14.35	3,82,319	16.62	4,65,624	

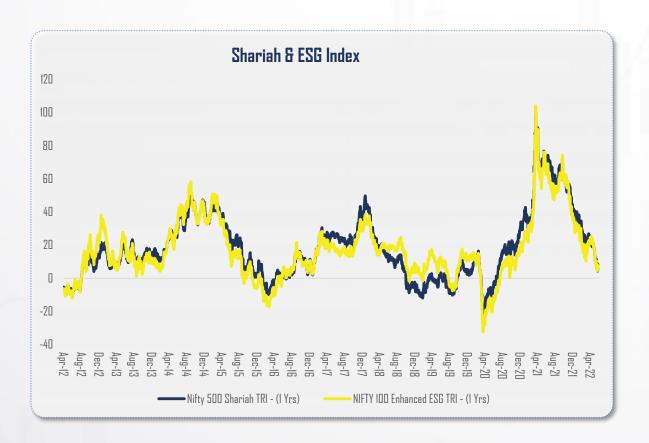
Source: ICRA Explorer. Past performance may or may not be sustained in future. Data as of 30-Nov-2022

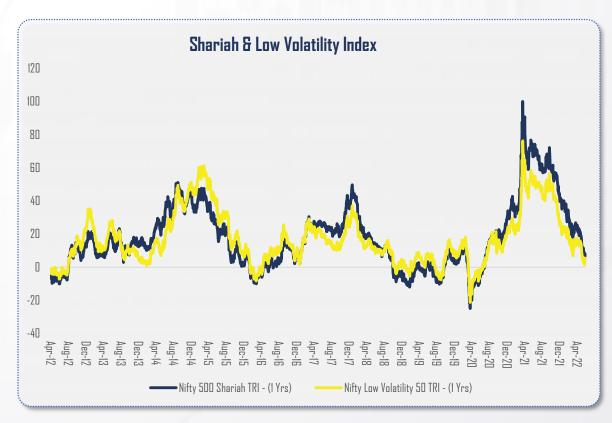




### Ethics does not come at a cost

### Comparison with Low Volatility & ESG Indices





Source: ICRA Explorer. Past performance may or may not be sustained in future. Data as of 31-May-2022



## Being ethical pays on risk front also

Comparison with relevant indices on risk parameters

Risk Measure	Nifty 500 TRI	Nifty 500 Shariah TRI	Nifty 200 Momentum 30 Index TRI	Nifty Low Volatility 50 TRI	Nifty 200 Quality 30 Index TRI	NIFTY 500 Value 50 TRI	Nifty Dividend Opp 50 TRI	NIFTY 100 Enhanced ESG TRI
Beta	1.00	0.80	0.89	0.77	0.71	1.40	0.88	0.96
Ann Stdev	18.22	15.84	18.29	14.82	14.59	29.68	17.17	17.93

Source: ICRA Explorer. Past performance may or may not be sustained in future. Data as of 31-May-2022





## Introducing Motilal Oswal Ethical Strategy





### Portfolio Construct





The Stocks/Sectors mentioned above are used to explain the concept and is for illustration purpose only and should not be used for development or implementation of any investment strategy. It should not be construed as investment advice to any party. The stocks may or may not be part of our portfolio/strategy/ schemes. Past performance may or may not be sustained in future



### Highly concentrated portfolio plays across four themes

Economic Recovery

Auto & Auto Ancillaries Cement

Jamna Auto, Minda Corp, Tube Investments Ultra Tech Cement

Consumer Discretionary

Real Estate Proxy

Textiles

Century Plyboards, Cera Sanitaryware, Finolex
Cables

Page Industries

Structural Shifts

Healthcare IT

KIMS, Global Health HCL Tech, Infosys, LTIMindtree, LTTS

Favorable Tailwinds

Chemicals Industrial Capital Goods

SRF, Unichem Labs CG Power, Siemens, KEI Industries, BEL


The sectors mentioned above are used to explain the concept and is for illustration purpose only and should not be used for development or implementation of any investment strategy. It should not be construed as investment advice to any party. The sectors may or may not be part of our portfolio/strategy/schemes. Past performance may or may not be sustained in future.

Private and Confidential





## Why Motilal Oswal Asset Management?





## Rich History of 18 Years in Public Money Management

Current equity AUM of 50,000+ crores of which 15,000+ crores AUM in PMS

2007 2013 2016 2018 2003 2022 Launch of first Launch of first Motifal Oswal AMC Awarded **Motilal Oswal NTDOP Strategy** Launch of the asset management Launch of Flagship business with first PMS offering Ranked #1 Mutual Fund offering PMS Strategy AIF offering "Best Portfolio Management - Value Strategy Services Product 2018" Best PMS in 10 years NTDOP - Focused 25 Fund performance across all At The India Wealth Awards 2018 categories by Association of (on risk adjusted returns) at International Wealth India's Smart Money Manager Management of India Awards - 2021

Source: Internal Research. This is our view and should not be taken as an advice. For individual nature of tax implications, investors are requested to consult their tax advisors before investing



### The 4 P's

#### Philosophy



India's only fund house with a documented investment philosophy carefully honed by 25 consecutive years of Wealth Creation Studies

#### **Professionals**



12-member strong Research Team & a 25 member Investment Team with a wealth of investing experience

The 4 P's
Philosophy
Process
Professionals
Performance

#### Process



Continuously evolving through insights and a knowledge based culture – 25 frameworks developed that provide an investment edge

#### Performance



17-year legacy of identifying Multi-baggers (Vision to See + Courage to Buy + Patience to Hold) across mandates

Source: Internal

## Motilal Oswal Asset Management - Thought > Philosophy > Action

25+ Years of Thought Leadership – Wealth Creation Studies









**Documented and Distilled Investment Philosophy** 

**Investment Philosophy** 

.

**Skin In The Game -** WE invest heavily in our funds along with investors

THE LARGEST INVESTORS
IN MOTILAL OSWAL
MUTUAL FUNDS
ARE ITS PROMOTERS

What is at stake? ~4,225 Cr





## Fund Manager



#### Vaibhav Agrawal

- Vaibhav Agrawal is currently managing ~2000 crs AUM at Motilal Oswal Asset Management across alternate products
- He has also managed a proprietary PMS and has over a decade of experience in stock picking and generating indexbeating returns.
- He has worked as a ratings analyst at CRISIL and investment analyst at Motilal Oswal Asset Management.
- He holds a Bachelors in Computer Science from the University of Pennsylvania and an MBA from London Business School.

77

## Annexures





#### **Purification of Interest Income**



Purging of Impure Income attributable to a client investment portfolio is an essential aspect of maintaining Shariah Compliance of the portfolio



The client needs to donate to any charitable organization or individuals of their choice the purging amount determined, provided they are themselves not in any way benefitted by such selection of organization or individuals



TASIS provides advisory on the exact amount of such income to be donated for purification basis their methodology — Clients would have to give permission of sharing transaction statement and account statement



Investors can choose to donate a standard 1-2% or can contact TASIS for such advisory services at a relatively lower fees

The sectors mentioned above are used to explain the concept and is for illustration purpose only and should not be used for development or implementation of any investment strategy. It should not be construed as investment advice to any party. The sectors may or may not be part of our portfolio/strategy/schemes. Past performance may or may not be sustained in future.

Private and Confidential





### **Shariah Certificate**



#### TAQWAA ADVISORY AND SHARIAH INVESTMENT SOLUTIONS (P) LTD.

Registered Office: 5, Natalwala Building, 110, S.V.S. Road, Mahim, Mumbai - 400 016 Tel: +91-22-24454610 | Email: info@tasis.in | Website: www.tasis.in CIN No: UT4140MH2007PTC174170

Date:24<sup>th</sup>May 2022

Certificate No.: 152

#### **Initial Shariah Compliance Certificate**

Shariah Compliance Certificate for **Motilal Oswal Ethical Strategy**(Portfolio Management Services) of Motilal Oswal Asset

Management Company Ltd.

Pursuant to the agreement dated 22<sup>nd</sup> March 2022, between Motilal Oswal Asset Management Company Ltd (MOAMC) and Taqwaa Advisory and Shariah Investment Solutions Pvt. Ltd. (TASIS), relating to ongoing Shariah monitoring and certification of the Motilal Oswal Ethical Strategy (Portfolio Management Services) hereinafter referred as "said scheme" to be launched by MOAMC, TASIS has scrutinized all the documents submitted with the Securities and Exchange Board of India (SEBI) and those to be executed between MOAMC and its clients and the marketing material to be used to introduce the salient features of the scheme to its clients.

MOAMC has agreed to the changes suggested to be incorporated in the abovementioned documents by TASIS and has incorporated the following points in the relevant documents which will be the base guideline for Portfolio Management Services for Shariah conscious clients of the said scheme:

Corporate Office: 1st Floor, Khatau Bldg., 44, Bank Street, Fort, Mumbai - 400 001. Direct: +91-22-22690147



#### TAQWAA ADVISORY AND SHARIAH INVESTMENT SOLUTIONS (P) LTD.

Registered Office: 5, Natalwala Building, 110, S.V.S. Road, Mahim, Mumbai - 400 016 Tel: +91-22-24454610 | Ernali: info@tasis.in | Website: www.tasis.in CIN No: UT4140MH2007PTCT74170

- a) All investment guidelines, investment objectives, investment approach and investment restrictions applicable to the said scheme shall abide by Shariah norms as advised by TASIS, the Shariah Advisor to MOAMC,in connection with the said scheme.
- b) All trades and transactions for the portfolio by the Fund Manager will be in Shariah compliant manner.
- c) MOAMC upon receiving confirmation from clientswishing to do the purgingthrough TASIS of impure income accrued on account of theirinvestments in Motilal Oswal Ethical Strategy, will provide TASIS details of transactions entered on behalf of each such client investing in the said scheme, to enable TASIS to calculate and intimate MOAMC's client regarding the amount of "impure income" (Interest) to be donated by the client as charity. MOAMC shallbe responsible for informing all clients of the need for them to purge the "impure income" but it will not be their liability to ensure that any or all clients actually discharge their ultimate responsibility in the above regard.
- d) Pursuant to abovereferred Agreement between MOAMC and TASIS, TASIS shall be carrying out an inspection of documents and audit pertaining to operation of the Scheme, every six months, to ensure the scheme continues to be Shariah compliant in actual operations and certify the scheme accordingly.

2

Corporate Office :1st Floor, Khatau Bldg., 44, Bank Street, Fort, Mumbai - 400 001. Direct : +91-22-22690147



#### TAQWAA ADVISORY AND SHARIAH INVESTMENT SOLUTIONS (P) LTD.

Registered Office : 5, Natalwala Building, 110, S.V.S. Road, Mahim, Mumbai - 400 016 Tel : +91-22-24454610 | Email: info@tasis.in | Website : www.tasis.in CIN No.: U74140MH2007PTC714716

In view of the guidelines noted above, the MotilalOswalEthical Strategy will be Shariah Compliant and adherent to TASIS Shariah norms. Subject to the above, we hereby certify the scheme as Shariah Compliant till the first Shariah Audit.

And Allah knows best

For Taqwaa Advisory and Shariah Investment Solutions Pvt. Ltd.



Mufti Khalid SaifullahRahmani Shariah Advisor



Corporate Office :1st Floor, Khatau Bldg., 44, Bank Street, Fort, Mumbai - 400 001. Direct : +91-22-22690147







#### Disclaimer

Disclaimer: This presentation has been prepared and issued on the basis of internal data, publicly available information and other sources believed to be reliable. The information contained in this document is for general purposes only and not a complete disclosure of every material fact and terms and conditions. The information / data herein alone is not sufficient and shouldn't be used for the development or implementation of an investment strategy. It should not be construed as investment advice to any party. All opinions, figures, charts/graphs estimates and data included in this presentation are as on date and are subject to change without notice. While utmost care has been exercised while preparing this document. Motifal Oswal Asset Management Company Limited does not warrant the completeness or accuracy of the information and disclaims all liabilities, losses and damages arising out of the use of this information. The statements contained herein may include statements of future expectations and other forward-looking statements that are based on our current views and assumptions and involve known and unknown risks and uncertainties that could cause actual results, performance or events to differ materially from those expressed or implied in such statements. Readers shall be fully responsible /liable for any decision taken on the basis of this presentation. No part of this document may be duplicated in whole or in part in any form and/or redistributed without prior written consent of the Motilal Oswal Asset Management Company Limited. Readers should before investing in the Scheme make their own investigation and seek appropriate professional advice. Investments in Securities are subject to market and other risks and there is no assurance or quarantee that the objectives of any of the strategies of the Portfolio Management Services will be achieved. Clients under Portfolio Management Services are not being offered any quaranteed/assured returns. - Past performance of the Portfolio Manager does not indicate the future performance of any of the strategies. - The name of the Strategies do not in any manner indicate their prospects or return. - The investments may not be suited to all categories of investors. • The material is based upon information that we consider reliable, but we do not represent that it is accurate or complete, and it should not be relied upon as such. • Neither Motilal Oswal Asset Management Company Ltd. (MOAMC), nor any person connected with it, accepts any liability arising from the use of this material. The recipient of this material should rely on their investigations and take their own professional advice. • Opinions, if any, expressed are our opinions as of the date of appearing on this material only. While we endeavor to update on a reasonable basis the information discussed in this material, there may be regulatory, compliance, or other reasons that prevent us from doing so. • The Portfolio Manager is not responsible for any loss or shortfall resulting from the operation of the strategy. • Recipient shall understand that the aforementioned statements cannot disclose all the risks and characteristics. The recipient is requested to take into consideration all the risk factors including their financial condition, suitability to risk return, etc. and take professional advice before investing. As with any investment in securities, the Value of the portfolio under management may go up or down depending on the various factors and forces affecting the capital market. Disclosure Document shall be obtained and read carefully before executing the PMS agreement. Prospective investors and others are cautioned that any forward - looking statements are not predictions and may be subject to change without notice. For tax consequences, each investor is advised to consult his / her own professional tax advisor. • This document is not for public distribution and has been furnished solely for information and must not be reproduced or redistributed to any other person. Persons into whose possession this document may come are required to observe these restrictions. No part of this material may be duplicated in any form and/or redistributed without 'MOAMCs prior written consent. • Distribution Restrictions – This material should not be circulated in countries where restrictions exist on soliciting business from potential clients residing in such countries. Recipients of this material should inform themselves about and observe any such restrictions. Recipients shall be solely liable for any liability incurred by them in this record and will indemnify MOAMC for any liability it may incur in this respect.

Custodian: Deutsche Bank A.G. | Auditor: Aneja & Associates | Depository: Central Depository: Central Depository: Central Depository: Central Depository: Montilal Oswal Asset Management Company Ltd. (MOAMC) | SEBI Registration No.: INP 000000670 THINK EQUITY THINK MOTILAL OSWAL For any PMS queries please call us on +91 81086 22222 / 022-4054 8002 (press 2 for PMS) or write to pmsquery@motilaloswal.com or visit www.motilaloswalmf.com



# Thank You!

